### NEWSLETTER 9 November 2012

#### **Chinese Calligraphy Forum**

By Alexander Cornford

On 1<sup>st</sup> November, the Confucius Institute organised a Chinese calligraphy lesson. The students were introduced to the history of writing in China and the different types of calligraphy. Then they were shown the basic strokes, stroke order and how to hold the brush correctly. After this, they were able to practice writing some simple characters.



The class was led by Prof Living Zhang

Confucius Institute at Bangor University





### CONFUCIUS INSTITUTE AT BANGOR UNIVERSITY

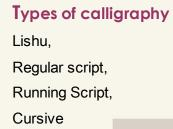
## NEWSLETTER 9

November 2012

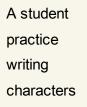


combining various kinds of "strokes". These strokes can be divided into "basic" strokes and "combined" strokes.

The Basic Strokes are:




How to hold a pen brush











The class was helped by some Chinese volunteers










# **Chinese Students Volunteer**





### CONFUCIUS INSTITUTE AT BANGOR UNIVERSITY



Contact Details: Tel: 01248 388555

Email:Confuciusinstitute@bangor.ac.uk Web: www.bangor.ac.uk/confucius-institute Address: College Road, Bangor LL57 2DG UK